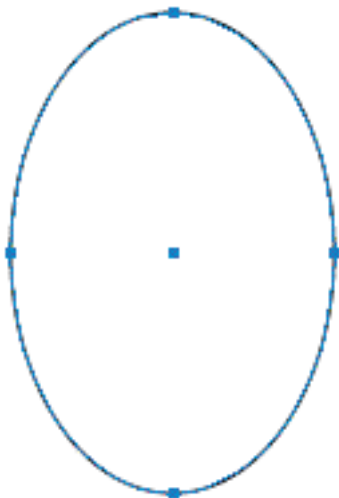


Ellipse Tool (L)

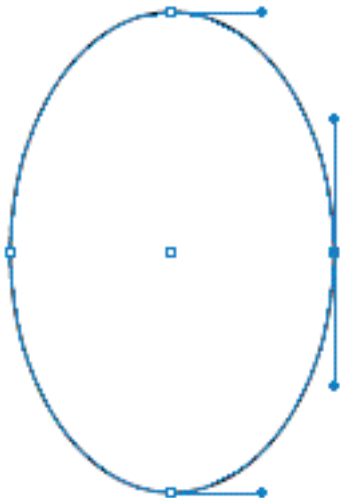
Create a simple ellipse



Attributes: **Default Fill and Stroke (D)**

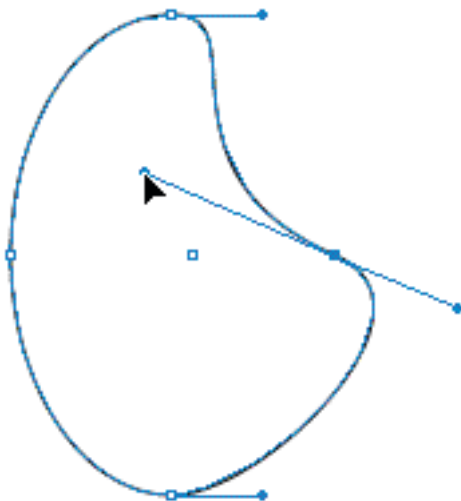
Direct Selection Tool

Select an individual anchor point



Direct Selection Tool

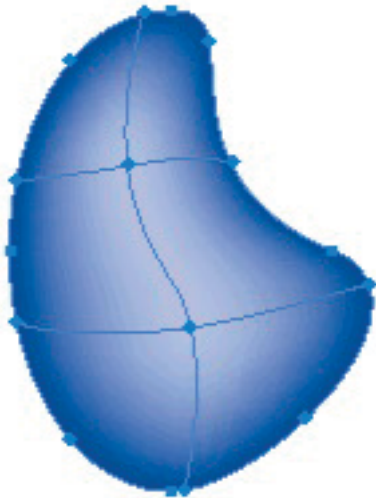
Modify the shape by pulling one of the direction points



Attributes: **solid color fill, no stroke**

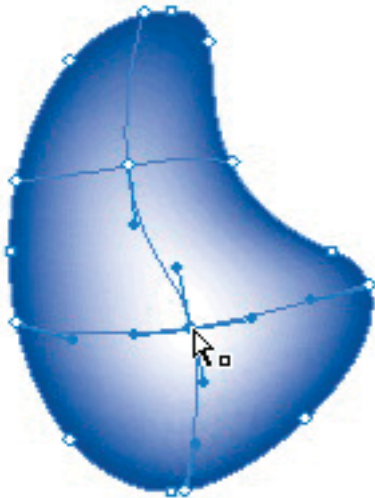
Object > Create Gradient Mesh

Rows: 3, Columns: 2, Appearance: To Center, Highlight: 80%



Direct Selection Tool

Select and modify the color of individual anchor points.



Add Shading

Select multiple anchor points. Add black [K] to the mix.

